Carbon sink potential of radiata pine plantations in Chile

MIGUEL ESPINOSA¹*, EDUARDO ACUÑA¹, JORGE CANCINO¹, FERNANDO MUÑOZ¹ AND DAVID A. PERRY²

¹Facultad de Ciencias Forestales, Universidad de Concepción, Casilla 160-C, Correo 3, Concepción, Chile ²Department of Forest Science, Oregon State University, 321 Richardson Hall, Corvallis, OR 97331-5752, USA

* Corresponding author. E-mail: mespinos@udec.cl

Summary

The potential amount of carbon (C) accumulated in the bolewood of *Pinus radiata* plantations in Chile was determined using annual information about forest area by age class and administrative region of the country, and by subtracting that removed due to harvesting. A model was generated to estimate the uncertainty in the prediction of the amount of C, using probabilistic distribution functions. The model uses as stochastic variables the coefficient of C of the wood, the length of rotation, the rate of growth and the annual rate of planting. Data were projected until 2060. Accumulated C increases from 67 Mt in the year 2000 to 169 Mt in the year 2060, at an average rate of 1.70 Mt a⁻¹. At the end of the projection date, the maximum value of C accumulated is estimated at 221 Mt and the minimum value 127 Mt. This calculation includes an expansion of the area planted with *Pinus radiata*, from 1.5 to 3.0 million ha, with a maximum projected area of 3.4 million and a minimum of 2.6 million ha. This implies an increase in the area planted ranging from 1.1 to 1.9 million ha. The C removed by harvesting in 2000 was an average of 2.3 Mt which increased to 13.8 Mt in the final projection year, at a rate of 0.19 Mt a⁻¹. An average removal of 0.19 Mt a^{-1} is 11 per cent of the amount accumulated, and implies a removal close to 11 per cent, yielding a positive net balance. The rate of removal of C implies the area to be harvested annually increases from 59000 ha in 2000 to 113000 ha in 2060, an increase of 91 per cent.

Introduction

The implications of the increasing concentration of atmospheric CO_2 for climate and the health of the global environment are topics of intense scientific, social and political concern. In contrast to economic globalization, no country can be 'left out' of 'environmental globalization', as its consequences will sooner or later reach all.

The most direct solution to the problem of global change is to drastically reduce CO_2 emissions; however, the costs of this approach may be prohibitive for countries with high levels of development, because of its negative effect on the wealth of the people (Coviello, 2000). Increasing the sequestration of carbon (C) and protecting C already sequestered have been much discussed (Birdsey, 1992; FAO, 2001; IPCC, 2002),

especially with regard to forests, which cover almost one-third of the Earth's surface and contain nearly 90 per cent of the C stored in terrestrial vegetation (Perry, 1994; FAO, 2001). The potential for sequestering C in forests varies according to geographic locale, forest stocking and composition, growth rate of the species, and the density and age of wood (Gates et al., 1983, cited by Pardos, 1999; ACDI, 2000; FAO, 2001). Rapidly growing young forests store C at very high rates, in contrast to older forests, which store large amounts of carbon but sequester it more slowly (Birdsey, 1992). In plantations, factors such as rotation length, species composition, intensive silvicultural applications (e.g. fertilization, density regulation), genetic improvement, and residue management can significantly affect rates of C sequestration (Liegel, 1991; Murray, 2000; FAO, 2001; Jayawickrama, 2001; Oren et al., 2001; IPCC, 2002; Pussinen et al., 2002). Afforestation, in particular, establishes not only new C sinks, but socio-economic and environmental benefits of great importance to society (van Kooten et al., 1992; Maclaren, 2000; FAO, 2001).

Developing reliable information regarding forest area and productivity, as well as the area with potential to be afforested, is a prerequisite to determining a nation's potential for sequestering and storing C within its forests. In Chile, thanks to a policy that encourages conversion of abandoned or unprofitable agricultural lands to managed forest plantations, the area of commercial forests has increased from 300000 ha in 1974 to almost 2 million ha in 2000 (INFOR, 2001), 75 per cent of which is *Pinus* *radiata* D. Don. Although these plantations are not established as 'carbon forests', they sequester and store C until reaching rotation age, after which they are harvested. The harvested area must by law be successfully reforested within 1 year, initiating a new cycle of plantations.

In this paper we address the potential for radiata pine plantations in Chile to sequester and store C. Data collected annually regarding the area of radiata pine by age and administrative region of the country were combined with estimates of growth rate, C content of wood, rotation length and yearly area of afforestation to predict C sequestration in boles to year 2060. Variance in the prediction arising from uncertainties in the parameters was modelled using distribution probabilistic functions (Heath and Smith, 2000; Smith and Heath, 2000). Model predictions of C sequestration are compared with the projected emissions of CO_2 in Chile over the same time period.

Methods

Description of the model

The content of C in plantations of radiata pine was determined using as a base the planted area by age class and administrative region [The country is divided into 13 administrative regions, from north to south. The radiata pine plantations are concentrated between region V (33° S) and X (41° S)] (Table 1). C accumulated in boles for each year of the projection period was calculated

Table 1: Area (ha) of radiata pine plantations by age class and region as of December 2000

| | Age (years) | | | | | | | | |
|--------|-------------|--------|--------|--------|--------|--------|-------|------|---------|
| Region | 0 | 1–5 | 6–10 | 11–15 | 16-20 | 21–25 | 26-30 | 31+ | Total |
| v | 30 | 2528 | 3474 | 3337 | 2281 | 2589 | 511 | 55 | 14805 |
| RM | 0 | 6 | 5 | 52 | 406 | 498 | 35 | 0 | 1002 |
| VI | 6694 | 17959 | 11970 | 9564 | 10050 | 7837 | 3246 | 278 | 67598 |
| VII | 16330 | 117920 | 38125 | 101606 | 81163 | 3828 | 3051 | 1716 | 363739 |
| VIII | 27985 | 156760 | 134762 | 131108 | 129431 | 54852 | 3154 | 1896 | 639948 |
| IX | 5859 | 55576 | 49940 | 53912 | 55285 | 29707 | 6525 | 3638 | 260442 |
| Х | 2513 | 23701 | 38159 | 19446 | 19366 | 20920 | 1220 | 1258 | 126583 |
| Total | 59411 | 374450 | 276435 | 319025 | 297982 | 120231 | 17742 | 8841 | 1474117 |

Source: Data recorded annually by the Servicio Forestal del Estado (INFOR, 2001).

(1)

as the product of mean annual increment, area per age class, and coefficients converting bole volume to C content (equation 1). Mean annual increment, rotation length, and carbon content of wood were assumed not to vary across regions, while wood density (kg m⁻³) was specific to both region and age class. $cc_k = ccMAI \sum_{i=1}^{R} \sum_{j=1}^{E_i} e_{ij}d_{ij}s_{kij}$

where

 cc_k = is the amount of bolewood C content in plantations in the kth year of the projection (Mt)

cc = the content of C in wood (kg kg⁻¹).

- MAI = the mean annual increment of radiata pine plantations ($m^3 ha^{-1} a^{-1}$)
- R = the number of regions with radiata pine plantations (Table 1)
- E_i = the rotation age in the *i*th region
- e_{ij} = the *j*th age class in the *i*th region, expressed as years; $e_{ii} = 1, ..., E_i$
- d_{ii} = the wood density of the *j*th age class in the *i*th region (kg m⁻³)
- s_{kii} = the area in the *j*th age class of the *i*th region in the *k*th year of the projection (ha).

Description of the model variables

Hollinger et al. (1993) concluded, based on data of Baumeister et al. (1978) and Houghton et al. (1985), that C content in wood varies between 0.47 and 0.53 kg kg⁻¹. This range was therefore used in the present study. We assumed mean annual increment (MAI) to range between 15 and 25 m³ ha⁻¹ a⁻¹, corresponding to the variation in MAI of radiata pine throughout its distribution in Chile (Sedjo, 1999; Toro and Gessel, 1999; INFOR, 2001). There are insufficient sound data to allow calculation of region-specific MAIs. We modelled a range of 20–30 years for rotation age, the age range within which radiata pine plantations are harvested in Chile (Toro and Gessel, 1999). Rotation is determined according to economic criteria; therefore plantations are harvested before reaching the culmination of MAI at ~40 years (Baldini, 1994; Santana, 1998; Acuña, 2001).

Wood density (d_{ii}) was determined by age class and region using a model developed by the authors from studies conducted in Pinus radiata plantations throughout the distribution of the species in Chile (not published). In this study, data were divided into three geographical areas: area 1 (regions V–VII) in which d = 0.20614 + 0.07146ln (A); area 2 (region VIII) in which d = 0.18334 +0.07462ln (A) and area 3 (regions IX and X) in which $d = 0.16590 + 0.08464 \ln (A)$, where d is the wood density and A is the stand age.

Considering that for more than 25 years the government of Chile has encouraged establishment and management of plantations through a Forestry Encouragement Law, afforestation rate was incorporated as another element of the model. Historically, the country has maintained an annual average afforestation rate of 45 000 ha. varying from 15 000 to 60 000 ha (INFOR, 2001). In this study, we consider an annual afforestation rate between 20000 and 40000 ha, distributed among regions in proportion to the area of plantations in each region in year 2000 (equation 2). By using this procedure, each region maintained the same proportional representation of plantations throughout the analysis period.

$$f_{ki} = f_k(s_i/s) \tag{2}$$

where

 f_{ki} = is the area afforested in the kth projection year in the *i*th region (ha)

 f_k = is the total area afforested in the kth year (ha) $\vec{s_i}$ = is the total area of radiata pine plantations in the *i*th region in year 2000 (ha)

s = is the total area of radiata pine plantations in all regions in year 2000 (ha).

Plantation area by age class in each projection year was estimated by transforming the values of Table 1 to an annual base, assuming a homogeneous distribution of annual plantation ages within each 5-year age class. Each year, plantations that have reached rotation age are cut, and their C amount deducted from the total amount sequestered. In the following year, harvested plantations are reforested initiating a new cycle with new plantations (equation 3). Reforestation of harvested areas is a legal obligation for all forestry producers.

$$s_{kij} = s_{(k-1)ij} + f_{ki} - c_{(k-1)j}$$
(3)

where

 s_{kij} = is the area in the *j*th class age of the *i*th region in the *k*th projection year (ha)

- $s_{(k-1)ij}$ = the area in the *j*th age class of the *i*th region in the (k 1)th projection year (ha). $s_{(k-1)ii} = 0$ when j = 1
- $f_{ki} =$ is the afforested area in the *k*th projection year in the *i*th region (ha). $f_{ki} = 0$ when k = 1; $1 < j < E_i$
- $c_{(k-1)j} =$ is the cutting area in the (k-1)th projection year (ha). $c_{(k-1)j} = 0$ when k = 1.

Total carbon was estimated using afforested area as in equation (1).

Incorporating uncertainty in the model

The ranges in values of the variables were used to generate a model incorporating uncertainty in the prediction of C sequestration. The model uses probability distribution functions to represent uncertainty in estimates of the C content of wood, MAI, rotation age, and annual afforestation rate, assuming values are normally distributed. A similar procedure to estimate uncertainty in the accumulation of C in forests was used by Heath and Smith (2000) and Smith and Heath (2001). Uncertainty values for individual variables are shown in Table 2. Uncertainty in the resulting predictions was determined by constructing the model in the computational program @Risk (Palisade Corp., 2000) using Monte Carlo simulation with Latin Hypercube sampling (Morgan and Henrion, 1990; Vose, 1996; Cullen and Frey, 1999). The resulting model generates a probability distribution function of C sequestration for the different scenarios considered in this study.

Sample size

Mean and variance of C sequestration were determined after 1500 iterations of the model. That number of runs was determined following

Table 2: Ranges of uncertainty modelled for individual variables

| Model variable | Symbol | Uncertainty (%) |
|------------------------|--------|-----------------|
| Rotation age | E | ± 17 |
| Mean annual increment | MAI | ± 20 |
| Carbon content of wood | cc | ± 5.7 |
| Afforestation rate | f | ± 25 |

the two-stage procedure described by Gottfried (1984). The first stage consisted of a preliminary run of 100 simulations, from which the mean and standard deviation were calculated. In the second stage, these values were used to calculate the number of simulations required to achieve the desired level of confidence according to the t distribution (equation 4).

$$n = (ts/xY)^2 \tag{4}$$

where

n = number of observations required

- t = t statistic for the desired confidence level (0.05)
- *s* = standard deviation for sequestered C calculated from stage 1 runs
- x = desired range as a proportion of the mean
- *Y* = mean of sequestered C calculated from stage 1 runs.

Results

Net accumulated carbon

The mean predicted value for nationwide accumulated C increased from 67 Mt in 2000 to 169 Mt in 2060, an accumulation rate of 1.70 Mt a^{-1} (Figure 1). Ninety-five per cent confidence intervals (dotted lines in Figure 1) range from 127–221 Mt in 2060.

Projected area

The increased C sequestration results from a predicted doubling of the area planted with *Pinus radiata*, from 1.5 million ha in 2000 to 3 million ha in 2060 (range = 2.6–3.4 million ha; Figure 2).

Carbon removed in harvest

The model determines not only net accumulated C, but also the C harvested annually from plantations that reach commercial maturity. Megatons of harvested C in each projection year are shown in Figure 3. Annual harvest rates are relatively high compared with stocks up to 2012 and low from 2012 to about 2027 because of a current imbalance in age classes. An equal area in each annual age class (a regulated forest) (Davis, 1966) is reached after 2027.

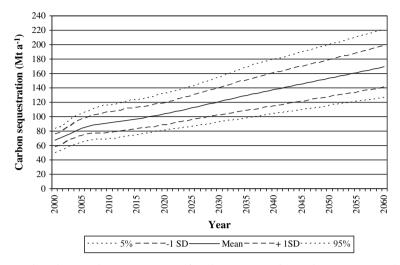


Figure 1. Mean predicted annual sequestration of C by *Pinus radiata* plantations in Chile (solid line) projected to year 2060. The probability bands represent the influence of uncertainty in parameter values (dashed lines = standard deviation of the mean; dotted lines = 5 per cent and 95 per cent percentile of predicted values distribution).

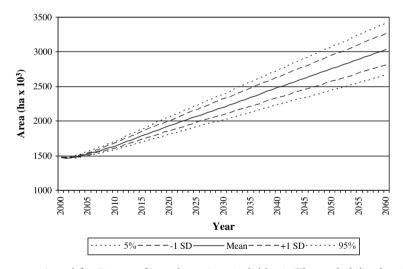


Figure 2. Annual area projected for *Pinus radiata* plantations (solid line). The probability bands represent the influence of uncertainty in parameter values (dashed lines = standard deviation of the mean; dotted lines = 5 per cent and 95 per cent percentile of predicted values distribution).

We estimate that 2.3 Mt of C were removed by harvesting in 2000, increasing to 13.8 Mt in the last year of the projection, an average increase of 0.19 Mt a^{-1} . Carbon harvested in 2060 is projected to be ~11 per cent of the total sequestered.

The increasing rate of harvest results from afforestation and the consequent increase in area harvested. We project the area eligible for harvest each year will grow from 59 thousand ha in 2000 to 113 thousand ha in 2060, an increase of 91 per cent.

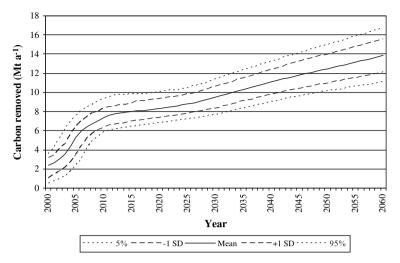


Figure 3. Carbon removed annually due to harvesting *Pinus radiata* plantations (solid line) projected to year 2060 (dashed lines = standard deviation of the mean; dotted lines = 5 per cent and 95 per cent percentile of predicted values distribution).

Correlation coefficient

The importance index of each of the four model variables with carbon sequestration to year 2060 is shown in Table 3. All variables correlate positively with C sequestration, with rotation age having the strongest effect.

Discussion

We used Monte Carlo simulation and probability density functions to estimate the probability distribution of net C sequestered in bolewood of *Pinus radiata* plantations in Chile. Other studies have used Monte Carlo simulation and probability functions to analyse uncertainty in C sequestration (Heath and Smith, 2000; Smith and Heath, 2000, 2001).

Table 3: Importance index of model variables with carbon accumulation to year 2060

| Model variables | Importance index |
|------------------------|------------------|
| Rotation age | 0.68 |
| Mean annual increment | 0.47 |
| Carbon content of wood | 0.42 |
| Afforestation rate | 0.39 |

The 67 Mt of C we estimate sequestered by growth of Pinus radiata in Chile during year 2000 is four times greater than the 16.4 Mt of C emissions projected for Chile during that year (CONAMA, 1999). CONAMA (1999) projected C emissions in Chile of about 26.2 Mt for year 2020, ~25 per cent of the amount that our model predicts will be sequestered in net plantation growth (104 Mt). Assuming a constant trend in increasing C emissions within Chile, these will reach 52 Mt by 2060. For the same year our model predicts a net sequestration of 169 Mt of C, an amount sufficient to compensate the emissions and maintain a surplus greater than 300 per cent. These values do not include the mitigation measures agreed to by Chile at the Río Summit.

Brown *et al.* (1996) cited by FAO (2001) estimated that between 1995 and 2050, 30.6 Gt of C could be absorbed through afforestation and reforestation on a global basis, 11.78 Gt of this in the temperate zones. During the next 50 years *Pinus radiata* plantations in Chile could contribute 1.3 per cent of the temperate zone value.

The projected increase in net sequestration over the study period results from afforestation. We estimate a planted area at the end of the projection period of between 2.6 and 3.4 million ha, implying an expansion of 1.1–1.9 million ha between 2000 and 2060. Unda and Ravera (1994) determined that 4.4 million ha could be afforested in Chile, much higher than that projected by our study. The available area could be increased if, from the country's total 2.7 million ha in farming, more marginally profitable agricultural lands were afforested (Unda and Ravera, 1994).

Although afforestation is clearly important, in our model net sequestration correlates more strongly with rotation length. This is largely due to the fact we maintained a constant annual harvest rate regardless of rotation length, which results in fewer hectares being harvested each year and more accumulated C stored on the stump as rotation lengths are increased.

The net C sequestration estimated by our model represents only a portion of the potential C accumulated by the plantations for at least two reasons. First, a more complete accounting would include accumulations in soil, forest floor understorey, and tree components other than boles (Krankina *et al.*, 1996; Bouwman, 1990, cited by Heath and Smith, 2000; Richter and Markewitz, 2001). Birdsey and Heath (1997) estimate that, in forest ecosystems in the United States, only 29 per cent of C is in trees, and of that in trees only 50 per cent is in timber. Their relatively low estimate for the proportion contained in trees reflects the large amounts of C stored in soils.

When one looks at sequestration over a given time period the relative amounts are somewhat different. For example, a loblolly pine forest in South Carolina planted on old agricultural land sequestered 165 Mg of C in 40 years, about 51 per cent of which was in stems, 13 per cent in branches and foliage, and 37 per cent in forest floor, roots and soil (Richter and Markewitz, 2001). Based on that study, our model has accounted for about one-half of the C sequestered in radiata pine plantations. C stored in soil will have variable turnover times, but at least some will represent a long-term storage pool. The fate of C stored in the forest floor depends on techniques used for site preparation following harvest. Standard practices in Chile include subsoiling and windrowing, with fire seldom used. The effects of these practices on soil C have not been studied in Chile.

The second reason our model underestimates C storage is that we have assumed all harvested

C is deducted from the storage pool, which is not the case. Harmon *et al.* (1996) estimated that 45-60 per cent of the C harvested in Oregon and Washington is lost to the atmosphere during manufacturing, with the remainder going into pools of varying stability depending on product, recycling and means of disposal (e.g. landfills *vs* incineration for paper). It is beyond the scope of this paper to quantify the various pathways of harvested C in Chile.

The C sequestration potential of Pinus radiata in Chile compares favourably with the annual C sequestration rates from other forest types, such as evergreen rainforest, evergreen forest, mixed deciduous in central Europe and broadleaf forests on old agricultural land (IPCC, 1996, cited by Wright et al., 2000). Even without considering their potential economic value as carbon sinks, Pinus radiata plantations in Chile are economically feasible. Afforestation not only creates new economic opportunity, but takes economic pressure off native forests and restores degraded agricultural land. The potential for net C sequestration adds significantly to these benefits, and places Chile in a position to offer C credits to industrialized countries that must reduce CO₂ emissions according to the Kyoto Protocol.

Acknowledgements

The authors are grateful to two anonymous reviewers and the editor for valuable comments and suggestions on the manuscripts.

References

- ACDI 2000 Asuntos forestales. Los bosques tropicales y los cambios climáticos. Agencia Canadiense para el Desarrollo Internacional. http://www.rcfa-cfan. org/spanish/s.issues.13.htm [in Spanish].
- Acuña, E. 2001 Evaluación del rendimiento económico de regímenes silviculturales de pino radiata, basado en análisis de riesgo. Tesis de Magíster en Ciencias Económicas y Administrativas, Universidad de Concepción [in Spanish with English summary].
- Baldini, J. 1994 Análisis del crecimiento de un rodal adulto de Pinus radiata D. Don. Memoria de Título, Facultad de Ciencias Forestales, Universidad de Concepción. Concepción, Chile [in Spanish with English summary].

- Baumeister, T., Avallone, E.A. and Baumeister, T. 1978 Mark's standard handbook for mechanical engineers. 3th ed. McGraw-Hill, New York.
- Birdsey, R.A. 1992 Carbon storage and accumulation in United States forest ecosystems. US Department of Agriculture, Forest Service, General Technical Report WO-59. Washington, DC.
- Birdsey, R.A. and Heath, L.S. 1997 The forest carbon budget of the United States. In USDA Forest Service Global Change Research Program Highlights: 1991–1995. General Technical Report NE-237. US Department of Agriculture, Forest Service, Northeastern Forest Experiment Station, Radnor, PA, pp. 81–85.
- CONAMA 1999 Primera comunicación nacional bajo la convención marco de las naciones unidas sobre el cambio climático. Comisión Nacional del Media Ambiente, Santiago, Chile [in Spanish].
- Coviello, M. 2000 Situación de América Latina: posibilidades de negocio para países del anexo B. In, Actas del seminario: El mercado del carbono: realidad y perspectiva. Valdivia, Chile, pp. 53–57 [in Spanish].
- Cullen, A.C. and Frey, H.C. 1999 Probabilistic Techniques in Exposure Assessment. Plenum Press, New York.
- Davis, K.P. 1966 Forest Management: Regulation and Valuation, 2nd edn. McGraw-Hill, New York.
- FAO 2001 Situación de los Bosques del Mundo 2001. Food and Agriculture Organization, Rome [in Spanish].
- Gottfried, B.S. 1984 *Elements of Stochastic Simulation*. Prentice-Hall, New Jersey.
- Harmon, M.E., Harmon, J.M., Ferrell, W.K. and Brooks, D. 1996 Modeling carbon stores in Oregon and Washington forest products: 1900–1992. *Climate Change* 33, 521–550.
- Heath, L.S. and Smith, J.E. 2000 An assessment of uncertainty in forest carbon budget projections. *Environ. Sci. Policy* 3, 73–82.
- Hollinger, D.Y., Maclaren, J.P., Beets, P.N. and Turland, J. 1993 Carbon sequestration by New Zealand's plantation forests. N. Z. J. For. Sci. 23, 194–208.
- Houghton, R.A., Schlesinger, W.H., Brown, S. and Richard, J.F. 1985 Carbon dioxide exchange between the atmosphere and terrestrial ecosystems. In: Trabalka, J.R. (ed). Atmospheric carbon dioxide and the global carbon cycle. U.S. Department of Energy, DOE/ER-0239, Washington, DC, pp. 113–140.
- INFOR 2001 *Estadísticas forestales 2000*. Boletín estadístico 79. Instituto Forestal, Santiago, Chile [in Spanish].

- IPCC 2002 Climate change and biodiversity. *IPCC Technical Paper* V. World Meteorological Organization/United Nations Environmental Programme, Intergovernmental Panel on Climate Change. http://www.ipcc.ch/pub/tpbiodiv.pdf
- Jayawickrama, K. 2001 Potential genetic gains for carbon sequestration: a preliminary study on radiata pine plantations in New Zealand. For. Ecol. Manage. 152, 313–322.
- Krankina, O.N., Harmon, M.E. and Winjum, J.K. 1996 Carbon storage and sequestration in the Russian Forest Sector. *Ambio* 25, 284–288.
- Liegel, L. 1991 Potential effects of global climate change on forest resources and management. Mitigation options. In: Memorias del Primer Simposio Nacional. Agricultura Sostenible: Una opción para el desarrollo sin deterioro ambiental. Comisión de Estudios Ambientales C.P. y M.O.A. International.
- Maclaren, P. 2000 Forestry and the greenhouse effect: an overview http://www.evergreen.co.nz/reports/ Forestry and the Greenhouse Effect.pdf.
- Morgan, M.G. and Henrion, M. 1990 Uncertainty: a Guide to the Treatment of Uncertainty in Quantitative Policy and Risk Analysis. Cambridge University Press, New York.
- Murray, B. 2000 Carbon values, reforestation, and 'perverse' incentives under the Kyoto Protocol: an empirical analysis. *Mit. Adapt. Strat. Global Change* **5**, 271–295.
- Oren, R., Ellsworth, D.S., Johnson, K.H., Phillips, N., Ewers, B.E., Maier, C. *et al.* 2001 Soil fertility limits carbon sequestration by forest ecosystems in a CO₂enriched atmosphere. *Nature* **411**, 469–472.
- Palisade Corp. 2000 Guide to using @Risk: Risk Analysis and Simulation Add-in for Microsoft Excel. Palisade Corp. Newfield, NY.
- Pardos, J.A. 1999 Ante un cambio climático: papel de los montes arbolados y los productos forestales en la retención del carbono. *Investigación Agraria; Sistema de Recursos Forestales Fuera de Serie* No. 1, 93–99 [in Spanish].
- Perry, D.A. 1994 Forest Ecosystems. Johns Hopkins University Press, Baltimore.
- Pussinen, A., Karjalainen, T., Mäkipää, R., Valsta, L. and Kellomäki, S. 2002 Forest carbon sequestration and harvests in Scots pine stand under different climate and nitrogen deposition scenarios. *For. Ecol. Manage.* 158, 103–115.
- Richter, D.D. Jr and Markewitz, D. 2001 Understanding Soil Change: Soil Sustainability over Millennia,

Centuries, and Decades. Cambridge University Press, Cambridge.

- Santana, J. 1998 Análisis del crecimiento de un rodal de Pinus radiata D. Don de 42 años de edad. Memoria de Título, Facultad de Ciencias Forestales, Universidad de Concepción, Concepción, Chile [in Spanish with English summary].
- Sedjo, R.A. 1999 The potential of high-yield plantation forestry for meeting timber needs. *New Forests* 17, 339–360.
- Smith, J.E. and Heath, L.S. 2000 Considerations for interpreting probabilistic estimates of uncertainty of forest carbon. In, *The impact of climate change on America's Forests*. L.A. Joyce and R. Birdsey (eds). USDA Forest Service, General Technical Report RMRS-GTR-59, pp. 102–111.
- Smith, J.E. and Heath, L.S. 2001 Identifying influences on model uncertainty: an application using a forest carbon budget model. *Environ. Manage*. 27, 253–267.

- Toro, J. and Gessel, S. 1999 Radiata pine plantations in Chile. *New Forests* 18, 33–44.
- Unda, A. and Ravera, F. 1994 Análisis histórico de sitios de establecimiento de las plantaciones forestales en Chile. Instituto Forestal. Unidad de Medio Ambiente. Santiago, Chile [in Spanish].
- van Kooten, G.C., Arthur, L.M. and Wilson, W.R. 1992 Potential to sequester carbon in Canadian forests: some economic considerations. *Can. Public Pol.* 18, 127–138.
- Vose, D. 1996 *Quantitative Risk Analysis: a Guide to Monte Carlo Simulation Modeling.* John Wiley & Sons, Chichester.
- Wright, J.A., DiNicola, A. and Gaitan, E. 2000 Latin American forest plantations: opportunities for carbon sequestration, economics development, and financial returns. J. Forest. 98 (9), 20–23.

Received 27 June 2003